Student Achievement Measure Report


Fall 2014 Cohort

Submitted by Brandi Nelson

SAM Results

First-time-at-Institution, All students

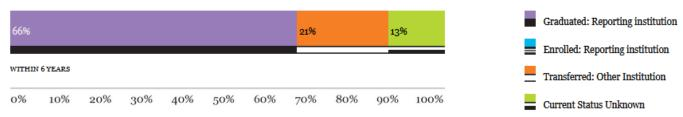
LRSC reported 232 students in this cohort. Of those 232 students, 150 graduated, 2 are still enrolled, 50 transferred with no degree from LRSC, and 30 did not earn a degree nor did they transfer (current status unknown).



^{*} Students who transferred may have subsequently earned a degree or award or be still enrolled; their status is not tracked after their transfer from Lake Region State College.

First-time-at-Institution, Full-time students

LRSC reported 214 students in this cohort. Of those 214 students, 142 graduated, 1 is still enrolled, 45 transferred with no degree from LRSC, and 26 did not earn a degree nor did they transfer (current status unknown).

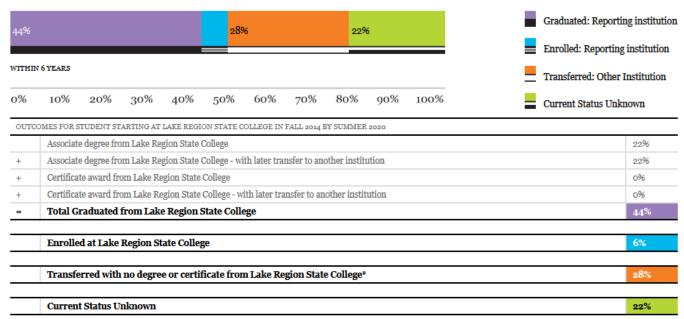


	Associate degree from Lake Region State College Associate degree from Lake Region State College - with later transfer to another institution	25
A	Associate degree from Lake Region State College - with later transfer to another institution	29%
		29%
C	Pertificate award from Lake Region State College	11%
C	Pertificate award from Lake Region State College - with later transfer to another institution	196
T	Total Graduated from Lake Region State College	66%
	Consulted and Table Province Charles College	-0.
E	Enrolled at Lake Region State College	0%

^{*} Students who transferred may have subsequently earned a degree or award or be still enrolled; their status is not tracked after their transfer from Lake Region State College.

First-time-at-Institution, Part-time students

LRSC reported 18 students in this cohort. Of those 18 students, 8 graduated, 1 is still enrolled, 5 transferred with no degree from LRSC, and 4 did not earn a degree nor did they transfer (current status unknown).



^{*} Students who transferred may have subsequently earned a degree or award or be still enrolled; their status is not tracked after their transfer from Lake Region State College.

Year-to-Year Comparison, All students

Cohort	Total Students	Graduated	Enrolled	Transferred	Unknown
Fall 2014	232	65%	1%	22%	12%
Fall 2013	229	62%	1%	17%	20%
Fall 2012	236	51%	0%	29%	20%
Fall 2011	249	58%	1%	24%	17%
Fall 2010	241	52%	0%	23%	25%
Fall 2009	235	55%	0%	26%	19%
Fall 2008	219	52%	1%	36%	11%

